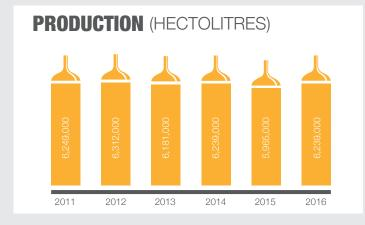
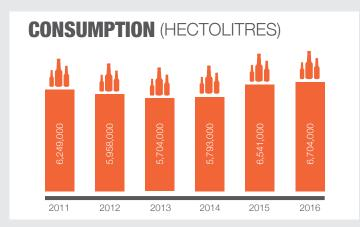
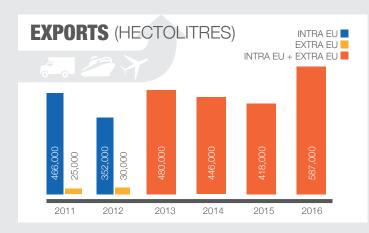
## KEY FIGURES 2016











CONSUMPTION
ON-TRADE VS OFF-TRADE
35% | 65%





**CONSUMPTION**PER CAPITA

**62** LITRES / YEAR



