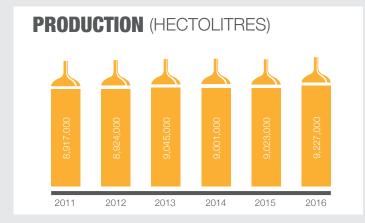
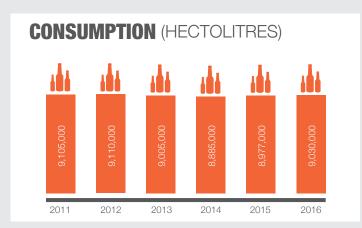
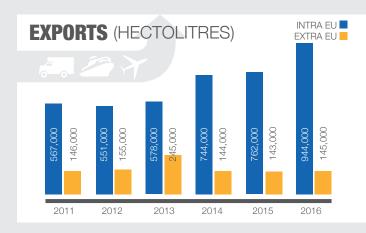
KEY FIGURES 2016











CONSUMPTION
ON-TRADE VS OFF-TRADE
29% | 71%





CONSUMPTIONPER CAPITA

103 LITRES / YEAR



